

January 12, 2023

**BSE Limited** 

Phiroze Jeejeebhoy Towers Dalal Street Mumbai- 400 001

Scrip Code - **533137** 

Dear Sir(s),

## **National Stock Exchange of India Limited**

Exchange Plaza Plot no. C/1, G- Block Bandra -Kurla Complex Bandra (East), Mumbai-400 051 Trading Symbol- **DEN** 

Sub: Standalone and Consolidated Unaudited Financial Results for the quarter/nine months ended December 31, 2022

In continuation of our letter dated January 5, 2023 and pursuant to Regulation 33 of the SEBI (Listing Obligations and Disclosure Requirements) Regulations, 2015, we enclose the Unaudited Financial Results (Standalone and Consolidated) for the quarter/nine months ended December 31, 2022, duly reviewed and recommended by the Audit Committee and approved by the Board of Directors of the Company, at their respective meetings held today i.e. January 12, 2023 together with Limited Review Reports of the Statutory Auditors on the above Results.

The Unaudited Financial Results (Standalone and Consolidated) for the quarter/nine months ended December 31, 2022, as approved by the Board, will also be available on the Company's website at <a href="https://www.dennetworks.com">www.dennetworks.com</a>

The meeting of the Board of Directors commenced at 04:30 P.M. and concluded at 06:35 P.M.

You are requested to take note of the same in your record.

Thanking You,

Yours Faithfully,

## For **DEN NETWORKS LIMITED**

Hema Kumari Date: 2023.01.12 18:37:16 +05'30'

Hema Kumari Company Secretary & Compliance Officer

Encl: As above

## **DEN Networks Limited**

CIN: L92490MH2007PLC344765

Corp. Office: 236, Okhla Industrial Estate, Phase-III, New Delhi-110 020

Landline: +91 11 40522200||Facsimile: +91 11 40522203||E-mail: den@denonline.in || www.dennetworks.com **Regd. Office**: Unit No.116, First Floor, C Wing Bldg. No.2 Kailas Industrial Complex L.B.S Marg Park Site

Vikhroli(W), Mumbai, Mumbai City, Maharashtra, India, 400 079

Landline: +91 22 20870451 ||E-mail: den@denonline.in|| Website: www.dennetworks.com



Independent Auditor's Review Report on Unaudited Standalone Financial Results of the Company Pursuant to the Regulation 33 of the SEBI (Listing Obligations and Disclosure Requirements) Regulations, 2015

To,

## The Board of Directors of DEN NETWORKS LIMITED

- 1. We have reviewed the accompanying statement of unaudited standalone financial results of **Den Networks Limited ("the Company")** for the quarter ended 31<sup>st</sup> December, 2022 and for the period from 1<sup>st</sup> April 2022 to 31<sup>st</sup> December, 2022 ("the statement"), attached herewith, being submitted by the Company pursuant to the requirement of Regulation 33 of the SEBI (Listing Obligations and Disclosure Requirements) Regulations, 2015 ("the Listing Regulation"), as amended.
- 2. This statement, which is the responsibility of the Company's management and approved by the Company's Board of Directors, has been prepared in accordance with the recognition and measurement principles laid down in Indian Accounting Standard 34, "Interim Financial Reporting" (Ind AS 34) as prescribed under section 133 of the Companies Act, 2013 read with relevant rules issued thereunder and other accounting principles generally accepted in India. Our responsibility is to issue a report on the statement based on our review.
- 3. We conducted our review of the Statement in accordance with the Standard on Review Engagement (SRE) 2410, "Review of Interim Financial Information Performed by the Independent Auditor of the Entity" issued by the Institute of Chartered Accountants of India. This standard requires that we plan and perform the review to obtain moderate assurance as to whether the statement is free of material misstatement. A review is limited primarily to inquiries of Company personnel and an analytical procedure applied to financial data and thus provides less assurance than an audit. We have not performed an audit and accordingly, we do not express an audit opinion.



4. Based on our review conducted as above, nothing has come to our attention that causes us to believe that the accompanying statement of unaudited standalone financial results, prepared in accordance with the applicable accounting standards and other recognized accounting practices and policies has not disclosed the information required to be disclosed in terms of Regulation 33 of the Listing Regulations, as amended, including the manner in which it is to be disclosed, or that it contains any material misstatement.

For Chaturvedi & Shah LLP

**Chartered Accountants** 

Registration No. 101720W/W100355

Vijay Napawaliya

Partner

Membership No. 109859

UDIN: 23109859BGXRRK7773

Place: Mumbai

Date: 12th January, 2023

## **DEN NETWORKS LIMITED**

CIN: L92490MH2007PLC344765


Registered Office: Unit No.116, First Floor,C Wing Bidg. No.2 Kallas, Industrial Complex L.B.S Marg
Park Site Vikhroli(W), Mumbal- 400079

STATEMENT OF UNAUDITED STANDALONE FINANCIAL RESULTS FOR THE QUARTER AND NINE MONTHS ENDED 31st DECEMBER, 2022

	Particulars		uarter Ended Unaudited)		Nine Mont (Unauc		Year Ended (Audited)
		31st Dec'22	30th Sept'22	31st Dec'21	31st Dec'22	31st Dec'21	31st March'2
1.	Income						
	(a) Revenue from operations	2,712.92	2,793.25	2,799.92	8,253.48	8,643.92	11,537.6
	(b) Other Income	412.06	491.15	270.68	938.18	957.09	1,217.0
2.	Total Income	3,124.98	3,284.40	3,070.60	9,191.66	9,601.01	12,754.6
3.	Expenses						
	(a) Cost of traded items	87.73	54.45	66.34	254.46	157.06	247.0
	(b) Content cost	1,454.43	1,558.66	1,474.01	4,437.68	4,603.05	6,068.9
	(c) Placement fees	350.03	338.85	299.42	1,008.51	1,021.56	1,377.9
	(d) Employee benefits expense	144.89	163.68	143.42	474.16	467.28	623.4
	(e) Finance costs	5.96	2.01	0.00	7.97	9.32	9.3
	(f) Depreciation and amortisation expenses	182.99	172.37	219.37	577.09	686.56	897.2
	(g) Other expenses	375.83	378.06	367.10	1,133.95	1,270.29	1,635.4
4.	Total expenses	2,601.86	2,668.08	2,569.66	7,893.82	8,215.12	10,859.2
5.	Profit before tax (2-4)	523.12	616.32	500.94	1,297.84	1,385.89	1,895.3
6.	Tax expense						
	(a) Current tax					*	
	(b) Deferred tax	-		*	•	*	
7.	Total tax expense	-		*	(-	-	-
8.	Profit after tax (5-7)	523.12	616.32	500.94	1,297.84	1,385.89	1,895.3
9.	Other comprehensive income: (A) (I) Items that will not be reclassified to profit and loss	(2.38)	0.10	(6.97)	9.31	(6.26)	(15.1
	(N) Income tax effect on above	(2.50)	0,10	(0.57)		,	
	(B) (i) Items that will be reclassified to profit and loss	4,08	29.96	(97.00)	(41.72)	93.17	68.2
	(ii) Income tax effect on above	-	-	*	-		
10.	Total other comprehensive income	1.70	30.06	(103.97)	(32.41)	86.91	53.1
11.	Total comprehensive income (8+10)	524.82	646.38	396.97	1,265.43	1,472.80	1,948.4
12.	Paid-up equity share capital (net) (Face value Rs. 10/-)	4,767.66	4,767.66	4,767.66	4,767.66	4,767.66	4,767.6
12	Other Equity excluding reveluation reserve			1			26,642.3
13.	Other Equity excluding revelopment reserve						leaking and
14.	Earnings per share (EPS) (Face value Rs. 10/-)						
	(a) Basic EPS	1.10*	1.29*	1.05*	2.72*	2.91*	3.9
	(b) Diluted EPS	1.10*	1.29*	1.05*	2.72*	2.91*	3.9
	*not annualised See accompanying notes to the standalone financial						
	results						







## Notes to the standalone unaudited financial results:

- 1 The figures for the corresponding previous period / year have been regrouped / rearranged wherever considered necessary to make them comparable.
- 2 The audit committee has reviewed the above results and the Board of Directors has approved the above results and its release at their respective meetings held on 12th January 2023. The Statutory auditor of the Company has carried out a limited review of the aforesaid results.
- 3 The Company is engaged only in the cable business hence there is no separate reportable segment as per requirements of Ind AS 108 Operating Segments.
- During the year ended 31st March 2019, the Company had allotted on preferential basis 28,14,48,000 equity shares of Rs. 72.66 each at a premium of Rs. 62.66 per share aggregating to Rs. 20,450.00 million. The proceeds of preferential allotment amounting to Rs. 20,450.00 million have been invested in mutual funds, bonds and fixed deposits, pending utilisation for the same.

For and on behalf of the Board of Directors of DEN NETWORKS LIMITED

New Delhi

SAMEER MANCHANDA Chairman and

Non-Executive Director DIN: 00015459 S.N. Sharma Chief Executive Officer

New Delhi 12th January, 2023

X







Independent Auditor's Review Report on unaudited consolidated financial results of the Company Pursuant to the Regulation 33 of the SEBI (Listing Obligations and Disclosure Requirements) Regulations, 2015

To,
The Board of Directors of
DEN NETWORKS LIMITED

- 1. We have reviewed the accompanying statement of unaudited consolidated financial results of **Den Networks Limited** ("the Parent") and its subsidiaries (the parent and its subsidiaries together refer to as "the Group"), and its share of the net profit/(loss) after tax and total comprehensive income of its associates for the quarter ended 31st December, 2022 and for the period from 1st April 2022 to 31st December, 2022 ("the statement"), being submitted by the Parent pursuant to the requirement of Regulation 33 of the SEBI (Listing Obligation and Disclosure Requirements) Regulation, 2015 ("the Listing Regulations"), as amended.
- 2. This statement, which is the responsibility of the parent's management and approved by the Parent's Board of Directors, has been prepared in accordance with the recognition and measurement principles laid down in Indian Accounting Standard 34, Interim Financial Reporting (Ind AS 34) as prescribed under Section 133 of the Companies Act, 2013 read with relevant rules issued thereunder and other accounting principles generally accepted in India. Our responsibility is to express a conclusion on the statement based on our review.
- 3. We conducted our review of the statement in accordance with the Standard on Review Engagement (SRE) 2410, "Review of Interim Financial Information Performed by the Independent Auditor of the Entity" issued by the Institute of Chartered Accountants of India. A review of interim financial information consists of making enquiries, primarily of persons responsible for financial and accounting matters, and applying analytical and other review procedures. A review is substantially less in scope than an audit conducted in accordance with Standards on Auditing and consequently does not enable us to obtain assurance that we would become aware of all significant matters that might be identified in an audit. Accordingly, we do not express an audit opinion.

We also performed procedures in accordance with the circular no. CIR/CFD/CMD1/44/2019 issued by the Securities and Exchange Board of India under Regulation 33 (8) of the Listing Regulations, as amended, to the extent applicable.

Head Office: 912, Tulsiani Chambers, 212, Nariman Point, Mumbai - 400 021, India. Tel : +91 22 4163 8500 • Fax :+91 22 4163 8595

URL: www.cas.ind.in



- 4. The statement includes the results of the entities listed in Annexure A.
- 5. Based on our review conducted and procedures performed as stated in paragraph 3 above and based on the consideration of the review reports of the other auditors referred to in paragraph 6 below, nothing has come to our attention that causes us to believe that the accompanying statement of unaudited consolidated financial results, prepared in accordance with the recognition and measurement principles laid down in the aforesaid Indian Accounting Standard and other accounting principles generally accepted in India, has not disclosed the information required to be disclosed in terms of Regulation 33 of the Listing Regulations, as amended, including the manner in which it is to be disclosed, or that it contains any material misstatement.
- 6. We did not review the interim financial information/financial results of 12 subsidiaries included in the unaudited consolidated financial results, whose interim financial information/financial results reflect total revenue of Rs. 899.70 million and Rs. 2,675.69 million, total net profit/ (loss) after tax Rs. 23.64 million and Rs. (114.83) million and total comprehensive income of Rs. 23.63 million and Rs. (114.71) million for the quarter ended 31st December, 2022 and for the period from 1st April, 2022 to 31st December, 2022 respectively, as considered in the unaudited consolidated financial results. These interim financial information/financial results have been reviewed by other auditors, whose reports have been furnished to us by the Management and our conclusion on the statement, in so far as it relates to the amount and disclosures included in respect of these subsidiaries is based solely on the reports of the other auditors and procedures performed by us as stated in paragraph 3 above.

Our conclusion on the statement is not modified in respect of the above matters with respect to our reliance on the work done and the report of other auditors.





7. The unaudited consolidated financial result includes the financial interim financial information/financial results of 37 subsidiaries, whose interim information/financial results reflect total revenue of Rs. 189.87 million and Rs. 560.31 million, total net profit/ (Loss) after tax of Rs. 6.99 million and Rs. 20.94 million and total comprehensive income of Rs. 7.02 million and Rs. 21.04 million for the quarter ended 31st December, 2022 and for the period from 1st April, 2022 to 31st December, 2022 respectively, as considered in the unaudited consolidated financial results. The unaudited consolidated financial results also include the Group's share of net Profit/ (loss) after tax of Rs. 6.26 million and Rs. 20.02 million and total comprehensive income of Rs. 6.27 million and Rs. 20.06 million for the quarter ended 31st December, 2022 and for the period from 1st April, 2022 to 31st December, 2022, as considered in the unaudited consolidated financial results in respect of 5 associates. The interim financial information/financial results of the above subsidiaries and associates have not been reviewed by their auditors and are as per the management certified accounts as provided by the management. According to the information and explanations given to us by the Management, these interim financial information/financial results are not material to the Group.

Our conclusion on the statement is not modified in respect of the above matter.

For Chaturvedi & Shah LLP

Mapara lue

Chartered Accountants
Registration No. 101720W/ W100355

Vijay Napawaliya

Partner

Membership No. 109859

UDIN: 23109859BGXRRL5074

Place: Mumbai

Date: 12th January, 2023



# Annexure A List of entities consolidated a) Subsidiaries

S. Name of Company

<b>J</b> .	
1	Den Broadband Limited
2	Futuristic Media and Entertainment Limited
3	Den Budaun Cable Network Private Limited
4	Den F K Cable TV Network Private Limited
5	Den Satellite Cable TV Network Limited
6	Den Varun Cable Network Limited
7	Meerut Cable Network Private Limited
8	Den Kashi Cable Network Limited
9	Den Maa Sharda Vision Cable Networks Limited
10	Divya Drishti Den Cable Network Private Limited
11	Kishna Den Cable Networks Private Limited
12	Bhadohi DEN Entertainment Private Limited
13	Eminent Cable Network Private Limited
14	Rose Entertainment Private Limited
15	Maitri Cable Network Private Limited
16	Mansion Cable Network Private Limited
17	ABC Cable Network Private Limited
18	Silverline Television Network Limited
19	Den Malabar Cable Vision Limited
20	Den Malayalam Telenet Private Limited
21	Cab-i-Net Communications Private Limited
22	Drashti Cable Network Limited
23	Mahadev Den Cable Network Limited
24	Den Rajkot City Communication Private Limited
25	Galaxy Den Media & Entertainment Private Limited
26	Den-Manoranjan Satellite Private Limited
27	Den Nashik City Cable Network Private Limited
28	Den Supreme Satellite Vision Private Limited
29	Den Discovery Digital Networks Private Limited
30	Den Premium Multilink Cable Network Private Limited
31	Den Mahendra Satellite Private Limited
32	DEN Pawan Cable Network Limited
33	Radiant Satellite (India) Private Limited
34	Srishti Den Networks Limited
35	Angel Cable Network Private Limited
36	Den Enjoy Cable Networks Private Limited
37	Den Enjoy Navaratan Network Private Limited

Den Fateh Marketing Private Limited

38



39	Mahavir Den Entertainment Private Limited
40	DEN Enjoy SBNM Cable Network Private Limited
41	DEN Ambey Cable Networks Private Limited
42	DEN STN Television Network Private Limited
43	Multitrack Cable Network Private Limited
44	VBS Digital Distribution Network Limited
45	DEN BCN Suncity Network Limited
46	Den Mod Max Cable Network Private Limited
47	Bali Den Cable Network Limited
48	Den Digital Cable Network Limited
49	Den Saya Channel Network Limited
50	Libra Cable Network Limited

## b) Associate entities

## S. Name of Company

- 1 Den Satellite Network Private Limited
- 2 DEN New Broad Communication Private Limited
- 3 Konark IP Dossiers Private Limited
- 4 DEN ABC Cable Network Ambarnath Private Limited
- 5 DEN ADN Network Private Limited



DEN NETWORKS LIMITED

CIN: L92490MH2007PLC344765

Registered Office: Unit No.- 116, First Floor, C Wing Bidg. No. 2, Kallas Industrial complex, L.B.S. Marg, Park Site, Vikhroli (W), Mumbal-400079


STATEMENT OF UNAUDITED CONSOLIDATED FINANCIAL RESULTS FOR THE QUARTER AND NINE MONTHS ENDED 31ST DECEMBER, 2022

	Particulars		Quarter Ended (Unaudited)		Nine Mon	illion except p ths Ended dited)	Year Ended (Audited)
		31st Dec'22	30th Sep'22	31st Dec'21	31st Dec'22	31st Dec'21	31st Mar'2
1.	Income						
	(a) Revenue from operations	2 700 00			_		
	(b) Other Income	2,769.00	2,873.04	2,941.11	8,475.64	9,221.32	12,255.9
	Total Income	424.43	385.16	280.70	848.96	950.29	1,211.6
	The state of the s	3,193.43	3,258.20	3,221.81	9,324.60	10,171.61	13,467.5
	Expenses						
	(a) Content cost	1,468.50	1,573.19	1,487,91	4,479.43	4 5 4 4 5 4	
	(b) Placement Fees	36.71	36.66	37.71	111.33	4,644.61	6,125.0
1	(c) Employee benefits expense	193,45	213.14	198.05	626.14	109.05	139.9
	(d) Finance costs	6.08	2.01	190.03	8.09	636.95 2.73	848.0
	(e) Depreciation and amortisation expense	301,49	281.61	364.53	901.23	AND SECURE OF SECURE	2.3
	(f) Other expenses	696.27	672.67	714.60	2,098.07	1,153.32	1,482.4
.	Total expenses	2,702.50	2,779.28	2,802.80	8,224.29	2,347.81 8,894.47	3,109.7
	Profit before share in profit/ (loss) of associates and tax					3,034.47	11,707.0
	expense (2-4)	490.93	478.92	419.01	1,100.31	1,277.14	1,759.7
	Share of profit/ (loss) of associates	6.26	6.76	16.72	20.02	(42.45)	(20.9
	Profit before tax (5+6)	497.19	485.68	435.73	1,120.33	1,234.69	1,738.8
	Tax expense						-,,,,,,,
	(a) Current tax						
	(b) Deferred tax	1.30	0.31	(0.53)	7.86	10.07	18.7
	Total tax expense	2.62	4.15	(2.50)	10.92	(0.01)	9.3
	Total tax expense	3.92	4.46	(3.03)	18.78	10.06	28.0
0.	Profit after tax (7-9)	493.27	481.22	438.76	1,101.55	1,224.63	1,710.7
1.	Other comprehensive income:		•				
	(A) (I) Items that will not be reclassified to profit and loss	(2.43)	0.23	(6.86)	10.06	(3.58)	(5.9
	(II) Income tax effect on above	(0.01)	(0.02)	(0.01)	(0.05)	(0.02)	(2.1
	(III) Share of other comprehensive income in associates to the extent that will not be reclassified to profits and loss	0.01	0.02	0.04	0.04	0.13	0.2
ŀ	(B) (I) Items that will be reclassified to profit and loss (II) Income tax effect on above	4.08	29.96	(97.01)	(41.72)	93.17	68.2
2.	Total other comprehensive income	1.65	30.19	(102.94)	(24.67)		
				(103.84)	(31.67)	89.70	60.3
3.	Total comprehensive income (10+12)	494.92	511.41	334.92	1,069.88	1,314.33	1,771.1
1.	Profit / (Loss) attributable to :						
1	- Owners of the Company	490.15	475.06	454.40	1,093.48	1,259.79	1,759.4
1	Non-controlling Interest	3.12	6.16	(15.64)	8.07	- (35.16)	(48.7
		493.27	481.22	438.76	1,101.55	1,224.63	1,710.7
5. 6	Other comprehensive income attributable to :						
	Owners of the Company	1.62	30.17	(103.00)	(24 75)	00.55	
	Non-controlling interest	0.03	0.02	(103.88)	(31.75)	89.57	58.7
	The solutioning interest	1.65	30.19		0.08	0.13	1.5
		1.05	30.19	(103.84)	(31.67)	89.70	60.3
. 1	Total comprehensive income attributable to :						
-	Owners of the Company	491.77	505.23	350.52	1,061.73	1,349.36	1,818.2
-	Non-controlling interest	3.15	6.18	(15.60)	8.15	(35.03)	(47.1
		494.92	511.41	334.92	1,069.88	1,314.33	1,771.1
	Pald-up equity share capital (net) (Face value Rs. 10/-)	4,767.66	4,767.66	4,767.66	4,767.66	4,767.66	4,767.6
	Other equity (excluding revaluation reserve)						24,763.1
	SOUTH OF THE STORY CONTROL STO						24,703.1
	Farnings per share (EPS) (Face value Rs. 10/-)					and the same	
	a) Basic	1.03*	1.00*	0.95*	2.29*	2.64*	3.6
100	b) Diluted	1.03*	1.00*	0.95*	2.29*	2.64*	3.6
1	*not annualised						
15	See accompanying notes to the consolidated financial results						









## Notes to the consolidated unaudited financial results:

- 1 The figures for the corresponding previous period / year have been regrouped / rearranged wherever considered necessary to make them comparable.
- 2 The consolidated financial results relate to DEN NETWORKS LIMITED ('the Company' or 'the Parent Company'), its subsidiaries companies and its associates, collectively referred to as 'the Group'.
- 3 The audit committee has reviewed the above results and the Board of Directors has approved the above results and its release at the abovesaid results.
  12th January 2023. The Statutory Auditor of the Company has carried out a limited review of
- During the year ended 31 March 2019, the Company had allotted on preferential basis 28,14,48,000 equity shares of Rs. 72.66 each at a premium of Rs. 62.66 per share aggregating to Rs. 20,450.00 million. The proceeds of preferential allotment amounting to Rs. 20,450.00 million have been invested in mutual funds, bonds and fixed deposits, pending utilisation for the same.
- Futuristic Media & Entertainment Limited ("FMEL") (a wholly owned subsidiary of the Company) filed a Scheme of Amalgamation amongst FMEL and its seventeen (17) wholly owned subsidiaries and their respective shareholders and creditors in terms of Sections 233 and all other applicable provisions of the Companies Act, 2013. The appointed date for the Scheme is 1st April, 2022, while the effectiveness of the Scheme is inter alia conditional upon and subject to requisite approvals and the consolidated financial results of the Company have been prepared without giving effects thereof.

New Delhi

For and on behalf of the Board of Directors of DEN NETWORKS LIMITED

SAMEER MANCHANDA Chairman and Non-Executive Director DIN: 00015359

S.N. Sharma Chief Executive Officer

New Delhi 12th January, 2023

A. M.



DEN NETWORKS LIMITED

CIN: L92490MH2007PLC344765

Registered Office: Unit No.- 116, First Floor, C Wing Bidg. No. 2, Kalias Industrial complex, L.B.S. Marg, Park Site, Vikhroli (W), Mumbai-400079


UNAUDITED CONSOLIDATED SEGMENT INFORMATION FOR THE QUARTER AND NINE MONTHS ENDED 31ST DECEMBER, 2022

Particulars		Quarter Ended (Unaudited)		Nine Mont (Unau	Year Ended (Audited)	
	31st Dec'22	30th Sep'22	31st Dec'21	31st Dec'22	31st Dec'21	31st Mar'22
Segment Revenue						
(a) Cable distribution network	2,669.73	2,766.42	2,792.27	8,153.77	8,736,53	11,626.67
(b) Broadband	99.27	106.62	148.84	321.87	484.79	629.29
Total	2,769.00	2,873.04	2,941.11	8,475.64	9,221.32	12,255.96
Segment Results						
(a) Cable distribution network	137.19	157.66	183.22	447,48	469.32	725.84
(b) Broadband	(64.61)	(61.89)	(44.91)	(188,04)	(139.74)	(174.93)
Total	72.58	95.77	138.31	259.44	329.58	550.91
Add/(Less):						
I. Finance costs	(6.08)	(2.01)		(8.09)	(2.73)	(2.78
II. Other Income	424,43	385.16	280.70	848.96	950.29	1,211.61
Profit before share in profit/ (loss) of associates and tax expense	490.93	478.92	419.01	1,100.31	1,277.14	1,759.74
Add : Share of profit/(loss) of associates	6.26	6.76	16.72	20.02	(42.45)	(20.90
Profit before tax	497.19	485.68	435.73	1,120.33	1,234.69	1,738.84
Less: Tax expense	3.92	4.46	(3.03)	18.78	10.06	28.08
Profit after tax	493.27	481.22	438.76	1,101.55	1,224.63	1,710.76
Segment Assets						
(a) Cable distribution network	8,774,44	9,185.14	9,034.14	8,774.44	9,034.14	8,458.76
(b) Broadband	434,51	428.97	504.86	434.51	504.86	452.70
Total segment assets	9,208.95	9,614.11	9,539.00	9,208.95	9,539.00	8,911.46
Add: Unallocated assets	27,382.11	26,525.33	25,902.43	27,382.11	25,902.43	26,177.99
Total assets	36,591.06	36,139.44	35,441.43	36,591.06	35,441.43	35,089.45
Segment Liabilities						
(a) Cable distribution network	5,215.87	5,280.88	5,523.40	5,215.87	5,523.40	4,739.03
(b) Broadband	220,67	195.61	234.15	220.67	234.15	217.70
Total segment liabilities	5,436.54	5,476.49	5,757.55	5,436.54	5,757.55	4,956.73
Add: Unallocated liabilities			5.45		5.45	
Total liabilities	5,436.54	5,476.49	5,763.00	5,436.54	5,763.00	4,956.73













## **DEN NETWORKS LIMITED**

CIN: L90490MH2007PLC344765

Registered Office: Linit No. 116, First Floor, C Wing Bidg, No. 2, Kallas Industrial complex, L.B.S Marg,
Park Site, Vikhroll (W), Mumbal 400079, Maharashtra, India

Phone No: +91-2225170178, Email ld: Investorelations @denonline.in, Website: www.dennetworks.com

## EXTRACT OF UNAUDITED CONSOLIDATED FINANCIAL RESULTS FOR THE QUARTER AND NINE MONTHS ENDED 315T DECEMBER, 2022

(Rs. in million except per share data)

S. No.	Particulars		Quarter Ended		Mine Mon	ths Ended	Year Ended
		31.12.2022 (Unaudited)	30.09.2022 (Unaudited)	31.12.2021 (Unaudited)	31.12.2022 (Unaudited)	31.12.2021 (Unaudited)	31.03.2022 (Audited)
t.	Total income from Operations	2,769.00	2,873.04	2,941,11	8,475.64	9,221.32	12,255.96
2	Profit / (Loss) for the period (Before Tax, Exceptional and/or Extra-Ordinary flams)	497.19	485.68	435,73	1,12033	T,234.69	1,738.84
2	Profit / (Loss) for the period before Tax (after Exceptional and/or Extra-Ordinary Items)	497.19	485.68	435.73	1,120.33	1,234.69	1,738.84
4.	Profit / (Loss) for the period after tax (after Exceptional and/or Extra-Ordinary items)	493.27	481.22	438.76	1,101.55	1,224.63	1,710.76
5.	Total Comprehensive Income for the period (Comprising Profit)[Loss) for the period (after tax) and other Comprehensive Income (after tax))	494.92	511.41	334.92	1,069.88	1,314.33	1,771.14
6.	Paid-up Equity Share Capital (net)	4,767.86	4,767.66	4,767.66	4,767.68	4,767.66	4,767.66
7	Reserves (excluding Revaluation Reserve) as shown in the Audited Balance Sheet of the previous year						24,763.14
8.	Earning Per Share (Face value Rs. 10/-)						
	(a) Basic	1.03*	1.00*	0.95*	2.29*	2.64*	3.69
	(b) Diluted	1.03*	1,00*	0.95	2.29*	264*	3.69
	*not annualised						

## Notes to the consolidated financial results:

- 1 The above is an extract of the detailed format of quarter and nine morths ended financial results filed with the Stock Exchanges under Regulation 33 of the SEBI (Listing Obligations and Disclosure Requirements) Regulations, 2015. The full format of the quarter and nine months ended financial results are available on the websites of the Stock Exchanges (www.bselndla.com / www.nselndla.com / and Den Networks List. (www.dennetworks.com)
- 2 The quarter and nine months ended financial results have been reviewed by the Audit Committee and approved by the Board of Directors at their respective meetings held on January 12, 2023. The Statutory Auditors of the Company has carried out a Limited Review of the quarterly and nine months financial results.
- 3 Following are the particulars of the Company on standalone financials:-

### (Rs. in million)

Particulars		Mine Mon	Year Ended			
	31.12.2022 (Unaudited)	30.09.2022 (Unaudited)	31.12.2021 (Unaudited)	31.12.2022 (Unaudited)	31.12.2021 (Unaudited)	31.03.2022 (Audited)
Revenue from operations	2,712.92	2,793.25	2,799.92	8,253.48	8,643.92	11,537.63
Profit Before Tax	523.12	616.32	500.94	1,297.84	1,385.89	1,895.37
Profit After Tax	523.12	616.32	500.94	1,297.84	1,385.89	1,895.37

For and on behalf of Board of Directors of DEN NETWORKS LIMITED

SAMEER MANCHANDA
Date : 12/01/20/23
Place : New Delni
Diffe 00015459





## डेन नेटवर्क्स लिमिटेड

सीआवर्तः एल९२४९०र्मण्च२००७पीर्लसी३४४७६५

नोंद्रजीकृत कार्यालयः युनिट क्र.११६, १ला मजला, सी विंग, इमारत क्र.२, कैलास इंडस्ट्रीयल कॉम्न्लेक्स, एल.बी.एस. मार्ग, पार्क साईट, विक्रोब्यी (च.), मुंबई-४०००७९, महाराष्ट्र, भारत. दूर.क:९१-२२-२५१७०१७८, वेबसाईट: www.dennetworks.com, ई-मेल: investorrelations@denonline.in

३५ डिसेंबर, २०२२ रोजी संपलेल्या तिमाही व नऊमाहीकरिता अलेखापरिक्षित एकत्रित वित्तीय निष्कर्षांचा अहवाल

(रू. प्रशतक, प्रती शेकर बाद्य व्यक्तिका)

			संपतिती विनाली		संपतिते	संपतेले पर्य	
8त. प्रा∙.	प्रशीत	३१.५२.२२ अलेकामरिकिय	३०,०९,२२ अलेकामरिकित	३१.१२.२१ अलेखापरिकेश	\$4.4२.२२ अलेखानविक्रिय	\$4.4२.२4 अलेखामरिकेत	\$4.०\$.२२ लेखावरिक्रिय
4	पश्चिपताराह्या सुपूर्ण सामाह	7049.00	2003.08	2984.44	6984.48	9229.32	42244.94
7.	यशानमीयरिता निवयः गयाः/(तोदा) (पार, क्षयमदात्मम क्षति/शिवा विशेष तामारम बाबपूर्व)	848,44	WC4.46	¥34.Ø3	4420.93	9238.49	4036.68
3.	यासूर्यं वरणवर्षोकतिता निव्यः गमा/(गोटा) (कारवादात्मक कामि/विचा विशेष साधारम वाष्याता)	598.49	<b>४८५.६८</b>	894.83	4420.33	4238.49	4036.68
¥.	पारा गार पारतपर्धीवारिता निष्याच भवत /(तोदा) (क्षप्रपादात्त्वयः कामि/विचा पित्रैव तापारम कामगार)	843.40	869.77	836.84	9909.44	9279.43	4940.91
4.	पत्रतायमी वरिता पुचून तर्वम शायक (पात्रवयमी वरित प्रयतित गमर ((तोदा) (पन्यांतर) क्षानि झार तर्वम श्रमक (पन्यांतर))	298.92	444.84	334.92	9099,66	4944.99	9009.92
	नरवा येत्रोते स्तरमा मोठ्या (गियम)	अववर्ध-६६	8848.44	2858.55	9808.00	8840.44	3040.44
0.	शकीय (नारीत वर्षाच्या राज्येबंद्धात्रकारा दिल्यात्रको कुर्जुत्वर्वित शकीय वरमूर)	5	8	8 1	8		20043.98
٤.	कारत प्रतिका (पूर्वती मूल्य क.50/ – प्रत्येषी) ६. मूल २. त्रीनेपूरा ४-प्रार्थिनेपूरा	9.03* 9.03*	9.00° 9.00°	0.94°	5.29* 9.29*	5.48*	3.49 3.49

एकत्रिय विसीच निष्कर्षाचे धीपः

- े लेबे (शिलिट) कॉलेनोरा त क्षांच विश्वपाचेपर रियामरलेंट) रेपुलेम २०१५ च्या निक ३३ कायरे व्यवसंग्यात कार्य परम्मा कारोते तैयातिक पाकत्महैचरिया विदेश निवासी विदेश र जुन्यानीर ज्यास केले. तमतेच्या तैयातिका पाकताहैपरिया विशोध निकासी केलूर्य राजुना वंपनीच्या www.dennetworks.com क्षांच व्यवसंग्यम (www.bseindia.com/ nseindia.com) वेस्ताहैप्यर चलाव्य कार्त्
- जैकानिक प गळनाहोबारिता पितीय जिल्लावि लेखानितीहार द्वार्थिलोका परम्पात काले कार्यि १२ मार्गेन्सी, २०२३ रोगी अलोर मा नामान्य नंत्रमान्य तथेल गाम परम्पात काले. नेमालिक प गळनाहोबारिक नितीय जिलामिक वेदानिक लेखानिकाली नर्मादिव दुर्गर्येलोका पेले कार्य.

एक्नेय विशिष अनुवालायरील पंचरीये तयरील चालीलाज्यके.

३. एक्नच निर्माम अहुमानामरान प्रमानिय प्रमशान खालानामान						(च. प्रातक)
		चयलेले	संपतेले पर्य			
<del>ज्यवित</del>	३१.१२.२२ क्लेक्सपरिक्तिय	३०.०५.२२ अलेखायचिका	३१.4२.२१ अलेखायचिका	३१.१२.२२ अलेकापरिक्रिय	३१.१२.२१ क्लेब्बयस्थित	हे9.०इ.२२ लेखानविका
पत्रर्मपारणाञ्चा नहत्तूत	9949.99	9893.94	28993.92	6243.86	6483.97	44430.43
पारपुर्व गयव	भरक.4२	494,37	400.98	4298.68	9364.69	4694.30
मलागांज गमर	423.42	494.37	400.98	4298,68	4364.69	4/94.30

गतक नक्काच्या परीले प करिया

बेन नेएयवर्स शिलिटे

<del>चरी</del>/-

अध्यक्षे प अ-पार्यपारी संपालक बीकाव्यम् २००० वेप्रथ्

विकास नवी दिल्ली दिलांक: १२.०१.३०३३